### **D - SERIES MINI EXCAVATOR**

### E17D / E19D/ E25D / E50D / E58D



SMALL IN SIZE.
BIG ON PERFORMANCE.
HUGE IN VERSATILITY.



# VERSATILE AND EXCEPTIONALLY PRODUCTIVE.

Suiting applications from track, irrigation and drainage scheme construction and maintenance through to fencing, temporary building creation and crop support erection, New Holland mini crawler excavators have a operating weight range from 1.7 to 6 tonnes.

By offering a line which covers the whole mini excavator category, the new D-series answers all your needs. With a choice of 5 models, there

By offering a line which covers the whole mini excavator category, the new D-series answers all your needs. With a choice of 5 models, there is one for every application across landscaping, amenity work, agriculture, horticulture, nurseries, vineyards, estate management and general contracting.

The new D-series mini excavators are designed to work efficiently in every condition, outperforming the competition in terms of dump clearance and maximum reach. All models are feature a compact tail design allowing work in the tightest spaces – across the range seven models are zero tail swing types and the remaining seven are short radius versions.

Small in size. Big on performance. Huge in versatility.

Compact dimensions enable New Holland mini excavators to access and work in confined spaces. Yet those dimensions are matched to high performance that will impress you. Designed for day-long working, each model has class-leading excavation performance with the versatility to power a wide range of attachments.

MODELS		EI7D	EI9D	E25D	E50D	E58D
Max. rated power	kW/hp	12/16.1	13.7/18.4	13.7/18.4	45/60.3	44.3/59.4
Operating weight with Canopy/Cab ISO 6016	kg	1690/1800	1880/1990	2580/2710	<b>-/49</b> 50	<b>-/5670</b>
Maximum width	mm	990 - 1250	990 - 1300	1500	1900	1980
Overall height	mm	23	70	2527	2570	2550
Rear rotation radius	mm	650		750	950	1000
Max. digging depth Std/ Opt arm	mm	2020/2220	2280/2480	2700/2900	3330/3580	3400/3570
Max. dumping height Std/ Opt arm	mm	2340/2460	2580/2700	3330/3460	3920/4080	3950/4050

<sup>-</sup> Not available \* with roll-bar and FOPS I roof ISO 6016










# E17D & E19D THE PERFECT BALANCE BETWEEN AGILITY AND PERFORMANCE.

Thanks to their variable undercarriage, EI7D, and EI9D can pass though spaces as narrow as just 99 centimetres, without compromising stability once the undercarriage is fully extended before starting work.





OVERALL MACHINE WIDTH (MM)	EI7D	E19D
Retracted undercarriage	990	990
Extended undercarriage	1250	1300





### Easy to transport

We know that a machine is profitable when you spend as much time as possible working with it. To transport

New Holland mini excavators quickly from one jobsite to another, the self-supporting canopy allows you to quickly and safely load the machine onto a truck or trailer. Convenient tie-down points and mechanical locking of the slewing enable the machine to be secured for transport in just a few minutes.

### Cab or canopy: your choice

The models in the New Holland compact excavator range are available either with canopy or cab. On EI7D and EI9D, the cab does not compromise the zero tail swing design. This short radius model features an XXL cab, yet retains the variable undercarriage. All D-series models in this weight class stand out thanks to stylish and convenient operator stations with nice multicolour clusters, a smart front window opening system and plenty of storage space including a practical cell-phone carrier.



### Mulching kings

E19D can be equipped with the High Flow option, which provides a significant advantage for applications such as mulching with a flail head. Effective mulching requires a constant hydraulic flow to the tool, particularly when simultaneously travelling and moving the arm - and this is exactly what the High Flow option delivers.



### Maintenance made easy

Keeping maintenance easy is one of our missions! You will find easy access to all components thanks to the tiltable cab and canopy.

# E25D AT EASE ON ALL TERRAINS.

With the ideal weight for transportation, E25D is the perfect machines to travel swiftly to the next task. These models are all of a zero tail swing design, representing a winning combination of compact size and strong working capabilities.





### To begin with... precision

These New Holland excavators feature an advanced load sensing hydraulic system with a flow sharing distributor. As a result, power is available on demand and simultaneous movements are optimized. Hydraulic attachments can easily be operated directly from the joysticks with the 1st and 2nd proportional auxiliary controls, and a 3rd auxiliary circuit is available on demand. The unique high-flow option is the right choice when mulching is the main application.



### Tailor-made minis

The full potential of E25D can be exploited when it is equipped with a full array of attachments: not just digging or ditch cleaning buckets, but also earth augers, sorting grabs, wood grapples, mulchers, hammers and much more. And to easily change the different attachments, mechanical or hydraulic quick couplers are a real help.



### 360° visibility

D-series mini excavators have been designed to offer a high level of comfort. All-round visibility is afforded by a large glazed area, a panoramic sky window and a powerful LED lights package.



### Peace of mind

D-Series minis are extremely reliable machines, designed for a long life provided that regular maintenance is properly done. For this reason, service access is intuitive and convenient. The cab can be quickly tilted, providing excellent access to the heart of the machine. Refuelling is simpler on D-series mini excavators: the unique location of the fuel tank in the rear hood makes the process extremely easy and releases space in the engine compartment for even better maintenance accessibility.



### A personalized machine


To customize your D-series mini excavator for different jobs where extra stability is key, additional counterweights can easily be bolted on the rear of the machine. And if it is to be used to lift heavy objects, a certified object handling kit, which includes safety check valves, lifting capacity diagrams and an acoustic overload alarm, is available as option.

# E50D & E58D STYLISH AND VERSATILE.

The D-series range counts three zero tail swing models, E50Dand E58D.

These machines feature an electronically controlled engine combined with an efficient load-sensing hydraulic system. The array of performance and comfort features available is comprehensive, and includes automatic air conditioning, front and rear LED lights, pneumatic suspension seats, integrated rearview camera, electric fuel refill pump, dozer float function, 6xl dozer blade and many more.





### **Extremely silent**

Extremely silent and powerful Stage V engines allow for work in the most challenging conditions. Not only do these models excel in terms of engine power and torque, but they are also extremely silent thanks to the hydraulic fan-drive cooling system. The fan speed is electronically controlled, so that heat exchange is optimized while noise level is kept to a minimum, since fan rotation speed is adjusted depending on the real time cooling needs. The fan can even rotate in inverted direction, enabling to keep radiators clean at all times. An efficient cooling system contributes to keeping fluid properties within parameters, maximising machine component life.

### **Embedded innovation**

The 7" multicolour display allows customization of several parameters, including flow rate settings for the auxiliary circuits, the fan drive automatic reversal interval, the auto-idle, sensitivity of the controls, the cab ventilation and many others. The display also acts as a self-diagnostic tool, reminding the operator when maintenance is due and keeping machine health parameters under control at all times.



# EEN MOLINO POLINO

### Easy maintenance

As on all the smaller models of the D-series, E50D and E58D have been designed to allow quick maintenance tasks: the engine hood, the radiator cover, the rear cover, the distributor guard and the fuse compartment guard can all easily be removed or opened, granting perfect accessibility to all service components. What's more, the cab can easily be tilted forward, providing maximum accessibility to all machine components.

# **SPECIFICATION**

MODELS		EI7D	E19D
ENGINE			
Туре		Yanmar 3TNV70 - Stage V	Yanmar 3TNV76 - Stage V
Max. Power (2200rpm)	kW/hp	12/16.1	13.7/18.4
Displacement	cm³	854	1116
Number of cylinders	n°	3	3
Cooling		Liquid	Liquid
Consumption	l/h	2.4	3.1
Alternator	V Ah	12 (40)	12 (40)
Battery	V Ah	12 (65)	12 (65)
HYDRAULIC SYSTEM			
Pump type		variable flow	variable flow
Pump displacement	cm³	8 + 8 + 6.6	9 + 9 + 6.6
Pump capacity	l/min	16 + 16 + 13.1	18 + 18 + 13.1
Max. circuit calibration pressure	bar	220	240
Auxiliary system (max pressure):			
AUX I - single or double effect	I/min / bar	29.1 / 205	31.1 / 205
AUX 2 - optional	l/min / bar	13.1 / 205	13.1 / 205
AUX 3 - optional	I/min / bar	16 / 220	18 / 240
SLEWING & TRAVEL SPEED			
		Ist : 0 ÷ 2.2 /	Ist: 0 ÷ 2.3 /
Travelling speed (AUTO TWO SPEED)	km/h	2nd : 0 ÷ 4.1	2nd : 0 ÷ 4.4
Slew speed	rpm	10.5	10.5
CONTROLS			
Boom, dipper stick, bucket and turret swing		2 pilot joysticks	2 pilot joysticks
Positioner two pieces boom		-	-
Track movements (included counter rotatio	n)	2 mechanical levers	2 pilot levers
Dozer blade		pilot lever	pilot lever
Auxiliary system with latch AUX I (single or double effect)		right pedal	electroproportional switch on right joystick
Boom swing		left pedal	electroproportional switch on left joystick
WEIGHTS			
Transport weight with roll-bar*	kg	_	_
	6		
Transport weight with roll-bar and FOPS I roof*	kg	-	-
Operating weight with roll-bar* ISO 6016	kg	-	<del>-</del>
Operating weight with roll-bar and FOPS I roof* ISO 6016	kg	-	_
Transport weight with canopy*	kg	1580	1770
Transport weight with cab*	kg	1690	1880
Operating weight with canopy* ISO 6016	kg	1690	1880
Operating weight with cab* ISO 6016	kg	1800	1990
* with rubber tracks	, and the second		
CIRCUIT AND COMPONENT CAPAC	ITIES		
Fuel tank	1	25	25
Hydraulic oil tank	i	20	20
Hydraulic circuit capacity		29	29
Cooling system capacity	i	4.5	4.5
Engine oil	1	2.4	2.8
			-10

MODELS		E25D	E50D	E58D
ENGINE		2202	2002	2002
Туре		Yanmar 3TNV76 - Stage V	Perkins 404J-E22T - Stage V	Kubota - V2607-CR-T - Stage V
Max. Power (2200rpm)	kW/hp	13.7/18.4	45/60.3	44.3/59.4
Displacement	cm³	1116	2216	2615
Number of cylinders	n°	3	4	4
Cooling		Liquid	Liquid	Liquid
Consumption	l/h	3	7.1	7.6
Alternator	V Ah	12 (40)	12 (85)	12 (60)
Battery	V Ah	12 (65)	12 (100)	12 (95)
HYDRAULIC SYSTEM				
Circuit Type		Load Se	ensing closed center system with "Flow Sharing" contro	ol valve
Pump type		I LS variable pump	I LS hydraulic variable pump with o	electronic control + I gear pump
Pump displacement	cm³	25	65 + 14.5	65 + 14.5
Pump capacity	l/min	52	129 + 28.8	129 + 28.8
Max. circuit calibration pressure	bar	240	280	280
Auxiliary system (max pressure):				
AUX I - single or double effect with priority	l/min / bar	45 / 210	70 / 200	80 - 200
AUX 2 - optional	I/min / bar	18 / 200	_	-
AUX 2 - double effect - optional	l/min / bar	-	40/30 / 280	60/40 - 280
AUX 2 - double effect	I/min / bar	-	-	-
AUX 3 - optional	l/min / bar	46 / 210	40/30 / 280	37 - 280
AUX 3 - double effect - optional	l/min / bar	-	-	-
SLEWING & TRAVEL SPEED				
Travelling speed (AUTO TWO SPEED)	km/h	Ist: 0 ÷ 2.6 / 2nd: 0 ÷ 4.3	Ist: 0 ÷ 2.6 / 2nd: 0 ÷ 4.5	Ist: 0 ÷ 2.5 / 2nd: 0 ÷ 4.5
Slew speed	rpm	ll .	10.5	II
Controls				
Boom, dipper stick, bucket and turret swing		2 pilot joysticks	2 pilot joysticks	2 pilot joysticks
Track movements (included counter rotation)		2 pilot levers	2 pilot levers	2 pilot levers
Dozer blade Priority auxiliary system with holding function		pilot lever	pilot lever	pilot lever
AUX I (single or double effect)		electroproportional switch on right joystick	electroproportional sw	vitch on right joystick
Auxiliary system AUX 2 (double effect)		-	electroproportional switch on right joystick	-
Auxiliary system AUX 3 (double effect)		-	electroproportional switch on left joystick	-
Boom swing			electroproportional switch on left joystick	
WEIGHTS				
Operating weight with canopy* ISO 6016	kg	2580	-	-
Operating weight with cabin* ISO 6016	kg	2710	4950	5440
Transport Weight with canopy	kg	2450	-	-
Transport Weight with cab	kg	2580	4800	5670
* with rubber tracks CIRCUIT AND COMPONENT CAPACITIES	7			
Fuel tank	I	26	75	85
Hydraulic oil tank	1	29	65	60
Hydraulic circuit capacity	1	40	85	80
Cooling system capacity	I	5	II	12
Engine oil	I	2.8	9.5	10.2

# **SPECIFICATION**

MODELS		E17D	EI7D
Performance data		Arm Std.	Arm Opt.
Arm length	mm	950	1150
Max. digging depth	mm	2020	2220
Max. dumping height	mm	2340	2460
Bucket breaking force	daN	1500	1500
Arm breaking force ISO 6015	daN	1080	950
Traction force	daN	1700	1700
Ground bearing pressure with canopy (ABS roof)	kg/cm <sup>2</sup>	-	_
Ground bearing pressure with rubber tracks and canopy (with cabin)	kg/cm²	0.30-0.31	0.31-0.33
Max. slope		60% - 30°	60% - 30°

MODELS		E19D	E19D
Performance data		Arm Std.	Arm Opt.
Arm length	mm	1150	1350
Max. digging depth	mm	2280	2480
Max. dumping height	mm	2580	2700
Bucket breaking force	daN	1500	1500
Arm breaking force ISO 6015	daN	950	950
Traction force	daN	1860	1860
Ground bearing pressure with canopy (ABS roof)	kg/cm²	-	-
Ground bearing pressure with rubber tracks and canopy (with cabin)	kg/cm²	0.31-0.32	0.3-0.32
Max. slope		60% - 30°	60% - 30°


MODELS		E17D	E19D
General dimensions			
Maximum width	mm	990 - 1250	990 - 1300
Total height	mm	2370	2370
Tracks width	mm	230	230
Rear rotation radius	mm	650	650
Digging arm length standard (optional)	mm	950-1150	1150-1350
Rollers number (for each side)	n°	3	3

MODELS		E25D	E25D
Performance data		Arm Std.	Arm Opt.
Arm length	mm	1350	1550
Max. digging depth	mm	2700	2900
Max. dumping height	mm	3330/3190	3460/3310
Bucket breaking force	daN	2200	2200
Arm breaking force ISO 6015	daN	1450	1450
Traction force	daN	2200	2200
Ground bearing pressure with canopy (ABS roof)	kg/cm²	-	-
Ground bearing pressure with rubber tracks and canopy (with cabin)	kg/cm²	0.28-0.29	0.28-0.29
Max. slope		60% - 30°	60% - 30°

MODELS		E50D	E50D	E58D	E58D
Performance data		Arm Std.	Arm Opt.	Arm Std.	Arm Opt.
Arm length	mm	1500	1750	1500	1650
Max. digging depth	mm	3330	3580	3400	3570
Max. dumping height	mm	3920	4080	3950	4050
Bucket breaking force	daN	4300	4300	5300	5300
Arm breaking force ISO 6015	daN	2350	2350	2800	2800
Traction force	daN	5420	5420	5500	5500
Ground bearing pressure with canopy (ABS roof)	kg/cm²	_	_	_	-
Ground bearing pressure with rubber tracks and canopy (with cabin)	kg/cm²	0.28	0.28	0.31	0.31
Max. slope		60% - 30°	60% - 30°	60% - 30°	60% - 30°

MODELS		E25D	E50D	E58D
General dimensions				
Maximum width	mm	1500	1900	1980
Total height	mm	2527	2570	2550
Tracks width	mm	280	400	400
Rear rotation radius	mm	750	950	1000
Digging arm length standard (optional)	mm	1350-1550	1500-1750	1500-1650
Rollers number (for each side)	n°	4/1	5/1	5/1





The New Holland dealer network is, in itself, the best guarantee of continued productivity for the machines it delivers to its customers. New Holland service technicians are fully equipped to resolve all maintenance and repair issues, with each and every service point providing the high standards they are obliged to observe under New Holland's stringent quality guidelines. The New Holland global parts network ensures fast, reliable, replacement parts for less downtime increased productivity and, of course, profitable operation for its customers.

### Learn more at www.newholland.com



### AT YOUR OWN DEALERSHIP

The information contained in this brochure is intended to be of general nature only. The NEW HOLLAND CONSTRUCTION MACHINERY S.p.A. company may at any time and from time to time, for technical or other necessary reasons, modify any of the details or specifications of the product described in this brochure. Illustrations do not necessarily show products in standard conditions. The dimensions, weights and capacities shown herein, as well as any conversion data used, are approximate only and are subject to variations within normal manufacturing techniques.